



 $\verb|OUTDOOR|$ LIVING

# WOLF RAILING



# A RAILING SYSTEM THAT SEAMLESSLY COMBINES SIMPLICITY, VERSATILITY AND AFFORDABILITY.



### **QUALITY**

Wolf Railing installs easily and provides both design and budget flexibility. Ultimately built to perform, our low-maintenance railing will maintain its good looks for years to come. Plus, its design and engineering give it the strength and durability to exceed both IRC and IBC Codes for residential and commercial applications.

### **AFFORDABILITY**

Wolf Railing starts at a price point that's appealing to homeowners and contractors alike. The ability to mix and match elements of the system gives you countless design options and makes it easy to hit the price point you need to stay on budget.

### **WOLF RAILING FEATURES**

Rigid and durable aluminum-reinforced vinyl with TiO2 UV inhibitors

Low maintenance — never paint, stain or seal again

New brackets install like a one-piece and offer a sleek finish

New cover clips lock into place - no silicone required

All-in-one kits include top/bottom rail, balusters, aluminum channel, fasteners and brackets

Exceptionally strong and durable

ICC code approved for both residential and commercial - ESR-3415

Compatible with Wolf Outdoor Lighting

Pre-routed for a variety of baluster options

## **RAILING OPTIONS**

### **STYLES**

Available in 4', 5', 6', 8' and 10' sections.



(Available in double aluminum and 42")



(Decking sold separately)

### **COLORS**













**=QS** \*QUICK SHIP for delivery in days, not weeks.

# **BALUSTER OPTIONS**

A variety of baluster options provide a range of looks from classic to contemporary, giving you incredible design flexibility. Add in accessories, custom capabilities for curved rail and custom lengths, gate kits and more, and the options are almost too many to count.

Available in:

Black (shown)





Square







Scenic Clear View Glass

Baluster Options\*\*

# **SPECIALTY BALUSTERS**

For that one-of-a-kind look. specialty balusters—including acrylic panel, 4-inch glass, and black square aluminum—make a bold, unique statement.





 $<sup>^{**}</sup>$  Baroque and Arc available in Black and Bronze. Balusters shown are for example only not all available styles or rail/baluster combinations are shown

# **FINISHING TOUCHES**

A full array of accessories help you complete your railing system with the exact look you want.

### **POST CAPS**



Classic Newport



New England Cap



Federation Cap



External Pyramid Cap



Ball Cap

# **RAIL BRACKETS & MOUNTING HARDWARE**

All the right bracket and hardware configurations to keep every design fastened and secure.

### **FLAT BRACKETS**



Traditional Flat



Deck Board Flat

### **BRACKET ADAPTERS**

**MULTI-ANGLE BRACKETS** 



45° Traditional



45° Deck Board

22.5° Adapter

8" Round Column Adapter

### POPTOP POST CAP SYSTEM



PopTop post caps hold everything from lighting to serving trays to decorative elements and more with interchangeable receivers.\*

### **POST TRIM**



2-Piece Post Trim

5 x 5 x 108"



1-Piece Post Trim

### STAIR BRACKETS



Traditional







Traditional Flat



Deck Board Flat




Deck Board Stair

# ANGLE WIZARD POST MOUNT & HARDWARE



4" Post Mount for Wood and Concrete -Levels from Top



Wood Mount Hardware




4" Blu-Mount Post Mount for Wood and Concrete -Levels from Top



Concrete Mount Hardware

# **POST & POST SLEEVES**



6.5 x 6.5 x 120"

120" and 192"



### DECK BOARD MOUNTING PLATE



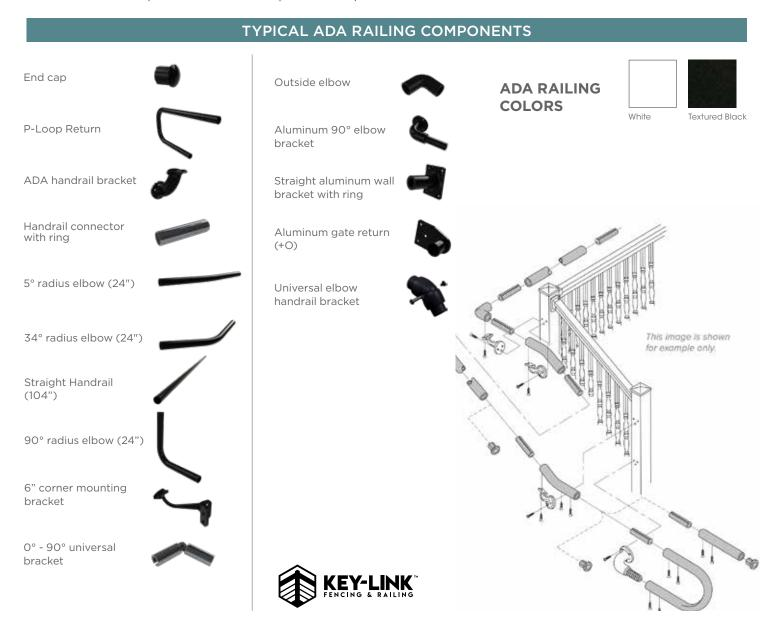
Attaches deck board to rail

\*For more details, visit poptoppostcap.com

and 54"

# **ADA COMPATIBLE**

Our ADA Handrail provides all the components required to meet Americans with Disabilities Act standards.



# **GATES & HARDWARE**

With an innovative concealed fastening system, there are no exposed fasteners, giving a clean, sleek appearance.





**Gate Hardware Kit** White or Black Self-Closing Hinges, Lockable Latch, Non-Metallic



36"W x 36"H Trimmable Adjustable Gate Kit (Assembly Required)



# **OUTDOOR LIGHTING**





# POST CAPS FOR WOLF OUTDOOR LIGHTING



Ornamental Cap
O Watts



Voltage Post Cap Light
.8 Watts (Shines Outward)



Ornamental Downward Low Voltage Post Cap Light .8 Watts (Shines Downward)



Ornamental Low Voltage
Combo Post Cap Light

1.6 Watts (Shines Downward and Outward)

### **AVAILABLE IN**

- Simple and Easy to InstallCompatible with Wolf Rail
- Post Caps available in 4"
- Highly Energy Efficient
- 3,000 Kelvin (K)
- Long Lasting



# **WOLF SPECIALTY ITEMS**

When it comes to completing the look of an outdoor living space, details matter. Wolf specialty items complement every style and budget.









SHOWER AND TRASH ENCLOSURES

6



Wolf Home Products\* is an innovator in the building products industry.

Transforming homes for more than 175 years, Wolf Home Products has been the preferred home building products brand by families across

North America who value the importance of their home and time together to build lasting memories in the spaces they enjoy most. With a vast inventory of kitchen and bath, outdoor living and building products, Wolf Home Products delivers orders in a fraction of the time, ensuring unparalleled value when and where customers need it. Wolf stands behind its service, cultivated with years of business experience into a total satisfaction guarantee.











Outdoor Living Building Produ

wolfhomeproducts.com | © 2022 Wolf Home Products. All Rights Reserved.

All photos are representative of product. Please review an actual product sample with your dealer before making your final selection. Information contained within is subject to change without notice. Not all products available in every market.





